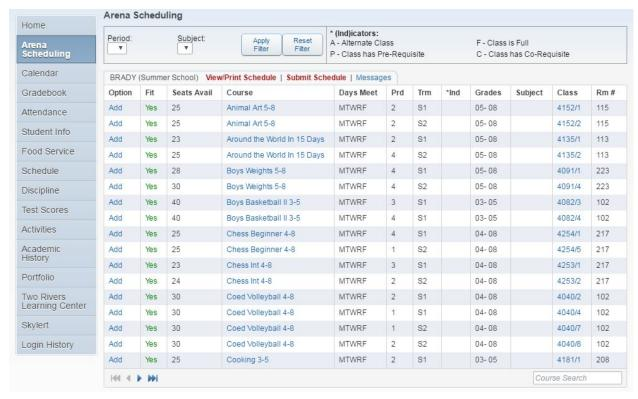
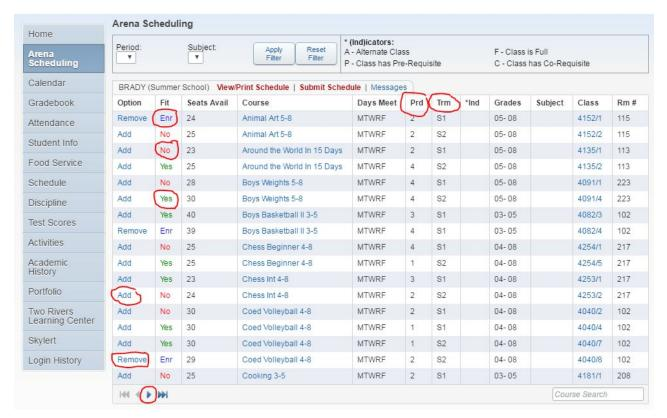
## **Summer School Registration Directions**



On the Skyward Family Access home page, click on the link "Arena Scheduling." There will be a link for each of your children in grades 1-8.

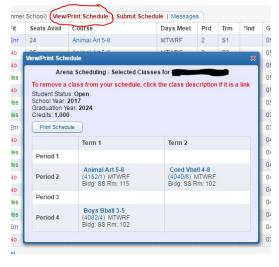


The arena scheduling page will show all classes available to your child. You can choose classes by period if you wish. Simply click the "Period" drop down box, select the period, and then click the "Apply Filter" button. This will show only classes available during that period.

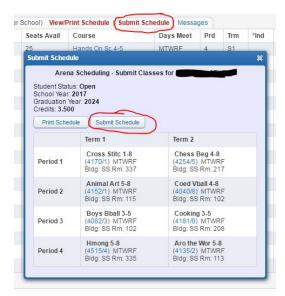


## Note the circled items above:

- Add- click here to add this class
- Remove- you have chosen this class, click here to remove it.
- Enr- You are enrolled in this class
- No- This class does not fit in your schedule, or is full.
- Yes- This class fits in your schedule
- Prd- The class period this class is offered
- Trm- S1 is the first half of summer school and S2 is the second half.
- Arrow at the bottom- There are more selections available by clicking this arrow.



View or print the classes you've selected by clicking "View/Print Schedule."



When you have selected classes for each slot in the schedule, click on the "Submit Schedule" button. This completes the scheduling process.

\*You may choose to attend only term one or only term two, so long as your child is not required for any classes.